

Е

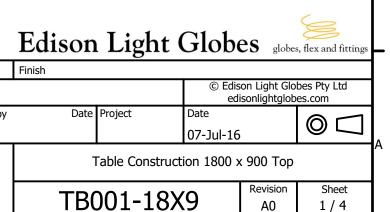
D

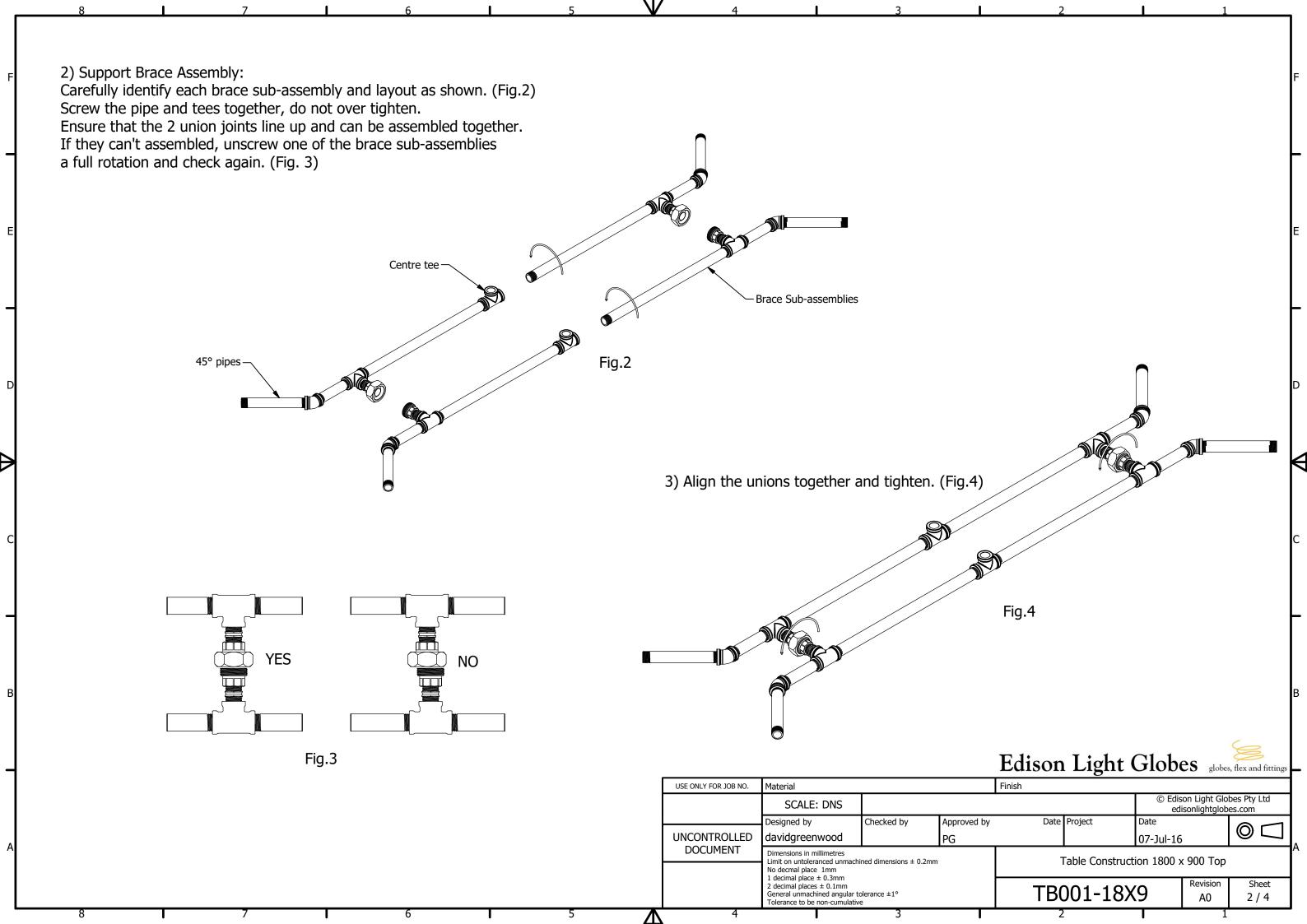
С

В

	REVISION HISTORY						USE ONLY FOR JOB NO.	Material				
REV		DE	SCRIPTION			DATE	APPROVED	CR	_	SCALE: DNS		
										Designed by	Checked by	Approved b
									UNCONTROLLED	davidgreenwood		PG
A0									DOCUMENT	Dimensions in millimetres Limit on untoleranced unmachined dimensions ± 0.2mm No decmal place 1mm 1 decimal place ± 0.3mm 2 decimal places ± 0.1mm General unmachined angular tolerance ±1° Tolerance to be non-cumulative		
4.0	Initial Dalagaa								-			
A0	Initial Release						PG		-			
	8	Ì	7	ĺ	6	ĺ	5		4	<u> </u>	3	

2	1	
PARTS LIST		
DESCRIPTION	QTY	
lange 12mm 96mm Diameter Galvanised	2	
Pipe Fitting 12mm 300mm Long Galvainsed	2	F
lange 25mm 116mm Diameter Galvanised	4	•
Brace #1	1	
Brace #2	1	
Brace #3	1	
Brace #4	1	_
Table Leg Assembly	4	





4) Leg And Support Assembly:Assemble flanges to leg and support pipes.Screw leg assemblies and center supports to the brace. (Fig.5)Ensure all parts are reasonably true and square at this stage.

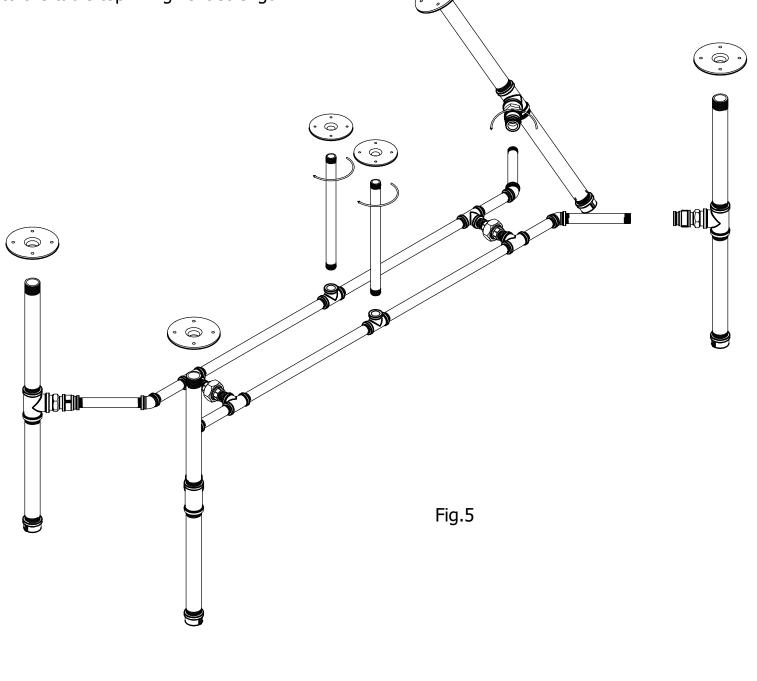
D

С

8

Note that the frame will still have movement and not be rigid. This is normal. Mounting the frame to the table top will give it strength..

6



USE ONLY FOR JOB NO.	Material						
	SCALE: DNS						
	Designed by		Checked by	Approved by			
UNCONTROLLED	davidgreenwood	1		PG			
DOCUMENT	Dimensions in millimetres Limit on untoleranced unmachined dimensions $\pm 0.2$ mm						
No decmal place 1mm 1 decimal place ± 0.3mm 2 decimal places ± 0.1mm General unmachined angular tolerance ±1° Tolerance to be non-cumulative							
4			3				

